

Product Dimensions and Specs

 Overall
 83W 30D 33H

 Seat
 74.5W 21D 20H

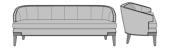
Arm 26H Wt. 136 lbs Wt. Capacity 700 lbs




Product Statement of Line Images



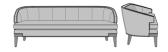




Torcello Sofa, Inside Back Tufting, no Piping, with Nail Head Detail Moasdfadel: TCLO3A01 83W 30D 33H 26AH



Torcello Sofa, Inside Back Tufting, with Piping, no Nail Head Detail Moasdfadel: TCLO3A10 83W 30D 33H 26AH



Torcello Sofa, Inside Back Tufting, with Piping, with Nail Head Detail Moasdfadel: TCLO3A11 83W 30D 33H 26AH



Product Features









Steel Reinforced

Our patented steelreinforced joint system uses over 20 pieces of steel in most Kwalu chairs. Stop ongoing and costly furniture



Removable Seat Deck

Removable seat deck prevents buildup of debris and provides for easy maintenance.



Optional Piping

Optional piping available on arms, back and seat only.



Optional Nail Head Trim

Optional decorative nail Choose from 3 seat head trim around the base and top of arms.



Number of Seats

styles - lounge chair, love seat, and sofa.

Product Foam

Foam is compliant with CAL 117 and AB 2998

Product Glides

Clear Plastic Butyl Screw in Glide



Product Finishes

Base Finish



Product Environmental Certifications

